## Living Lightly

in Our Watersheds



### A Guide for Residents of the North Santa Monica Bay Watersheds

Includes the cities of Malibu, Agoura Hills, Westlake Village, Calabasas and portions of unincorporated Los Angeles County, including the communities of Topanga, Malibou Lake and Monte Nido

**Updated Summer 2005** 



### Living Lightly in Our Watersheds Partnerships

The Malibu Creek Watershed Advisory Council recognizes the following organizations and agencies as critical partners in creating the first edition of the **Living Lightly in Our Watersheds** Guide. From providing funding to lending technical expertise, these organizations are dedicated to preserving the natural resources of the North Santa Monica Bay Watersheds.



















Contributors to this Summer 2005 update:

City of Calabasas

City of Malibu

City of Agoura Hills

City of Westlake Village

Los Angeles County Department of Public Works – Watershed Management and Environmental Programs Divisions

Las Virgenes Municipal Water District

Resource Conservation District of the Santa Monica Mountains (Melissa Cole Johnson, project coordinator)

We would like to thank Persechini and Company for generously donating the original design of this document. Their creative talents are also responsible for this updated version. Without them, this project would not have been possible.



This guide is based upon the Topanga Watershed Committee's original Living Lightly in Topanga Guide, as well as the City of Santa Monica's Environmental Directory. We thank both Santa Monica and the Topanga Watershed Committee for generously allowing us to expand on their inspiring work.

Please be aware that all contacts are for your information only. The sponsors of this guide do not endorse the products or services listed in this guide.

Cover photos: Left, Dove Lupine; Center, Acorn Woodpecker; Right, Resident watering flowers;

Background: Malibu Creek State Park as seen from the bridge



to Our Guide



Dear Friends,

It is my pleasure to introduce this second edition of the **Living Lightly in Our Watersheds Guide**.

The Santa Monica Mountains continue to be one of California's most precious natural resources. I am always struck by their majesty and pristine beauty. Here in Los Angeles County, we are fortunate to have been entrusted with the awesome responsibility to preserve them for future generations.

We are learning more each day about how we can protect and preserve our natural resources, and how to better co-exist with our environment. As an inhabitant of these mountains, you can be an enormous help from your own front yard.

Each watershed constitutes a unique environment ranging from the heavily urbanized to the rural and undeveloped. These coastal watersheds boast miles of creeks and streams, offering shady riparian habitats, nesting grounds and food sources for birds and animals, as well as a natural filtration system for the water that flows to our beaches and into Santa Monica Bay.

Watersheds may be nature's gift, but they are our responsibility and each of us has a role to play. Here is a guide for good stewardship of the mountains you live in, donated in large part by the professionals in your community.

Congratulations to all those who contributed their time and knowledge to assemble this guide. It is my hope that their work will inspire and motivate you to join this effort and live "lightly" in your watershed.

Sincerely,

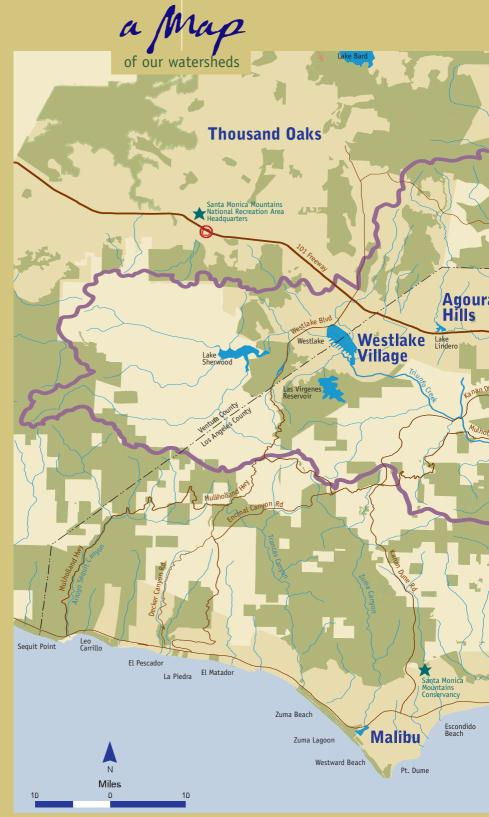
Inset photos: Left, Horned Toad, endangered: Center, Deer, Right, Pacific Coast Flycatcher; Background: Malibu Creek just below

ZEV YAROSLAVSKY

Los Angeles County Supervisor, Third District

7 %	Welcome
160	Area Map
2	About the Watershed
	Section 1 – The Great Outdoors
	Urban Runoff
, 6	Water Conservation
7	Beaches and Bays Local Beach Jurisdiction
	Beach Water Quality
	Public Access and Coastal Development
	Stranded/Beached Animals Fishing from the Beach
	Horses
	Parks and Public Land
	Trees Tree Maintenance and Trees on Public Land
	Living with Wildlife
	Domestic and Wild Animals
	Threatened and Endangered Species To Attract Wildlife
	10 Actiact Witatire
The state of the s	Section 2 – Around the House
	Indoor Air Quality Outdoor Air Quality
	Energy
	Purchasing Green Energy
A V	Energy Efficient Appliances Energy Efficient Lighting
	Construction
	Green Construction and Remodeling
The state of the s	Remodeling: Encountering Hazardous Materials Wastewater
	Tips for Maintaining Your Septic System
The second second	Graywater Systems
	Landscaping Water-wise Landscaping
	Non-Native Plants
THE ROOM OF THE PERSON NAMED IN	Landscaping Naturally Erosion Control and Slope Stabilization
	Fuel Modification for Fire Safety
	Buying "Green"
	General Resources Waste Disposal
	Trash
	Recyclables
	Composting
	Section 3 – Get Involved
	Oudoor Education Programs
	Top Ten Ways to Protect Your Watershed
A TO	Section 4 - Community Resources
Mile Section	Farmers' Markets
	Transportation Public
THE RESERVE	Ridesharing
	Alternative Fuel Vehicles
	Organizations and Agencies Active Locally State Agencies
A SECTION ASSESSMENT	Federal Agencies
	City and County Contact Information
	Special Thanks and Credits
2	
AND DESCRIPTION OF THE PERSON NAMED IN COLUMN TWO IS NOT THE PERSON NAMED IN COLUMN TWO IS NAMED IN COLUM	

47 48







### ■ North Santa Monica Bay Watersheds Green Map

- **∧** Water District
- **Water Reclamation Facility**
- Composting Facility
- **6** Farmers' Market
- Environmental Organizations and Agencies
- **■** Rindge Dam
- Existing and Potential Wildlife Linkages
- Feature Road
- ··—·· Los Angeles/Ventura County L<mark>i</mark>ne
- Watershed Boundaries
- ---- Creeks
- Parkland
- Landfill
- Incorporated Cities
- Unincorporated Areas Within Los Angeles and Ventura Counties

info@greenmap.org www.greenmap.org www.lagreenmap.org

Rear Sighting 1853





### Malibu Creek Matershed

part of the North Santa Monica Bay Watershed

A watershed is a geographic area in which all of the rainfall into that area eventually flows to a single discharge point.



At 109 square miles, the Malibu Creek Watershed is one of the largest discrete watersheds draining into Santa Monica Bay, second only to the Ballona Creek Watershed. Malibu Creek and its tributaries reach east into Ventura County, winding through the Santa Monica Mountains and neighborhoods like yours until eventually reaching Santa Monica Bay.

Almost 100,000 human residents in five cities and unincorporated areas of Los Angeles County call these watersheds home, as do countless plant and animal species. Some animal species, such as the steelhead trout, tidewater goby and brown pelican are endangered. Many others, such as the snowy plover and peregrine falcon, are threatened. These watersheds also host the popular Malibu Creek and Topanga State Parks, many hiking/biking trails, and spectacular scenery spanning from the ocean to the mountains.

Protecting these watersheds is important not only for residential quality of life, but also to ensure the long-term health of the ecosystem. However, increased urbanization has resulted in water quality and quantity issues, as well as loss of critical habitat. **Collectively, our actions can either harm or help this amazing place we call home.** By taking responsibility for ensuring the overall health of these watersheds and minimizing actions that adversely impact their natural resources, we can assure their viability for future generations.

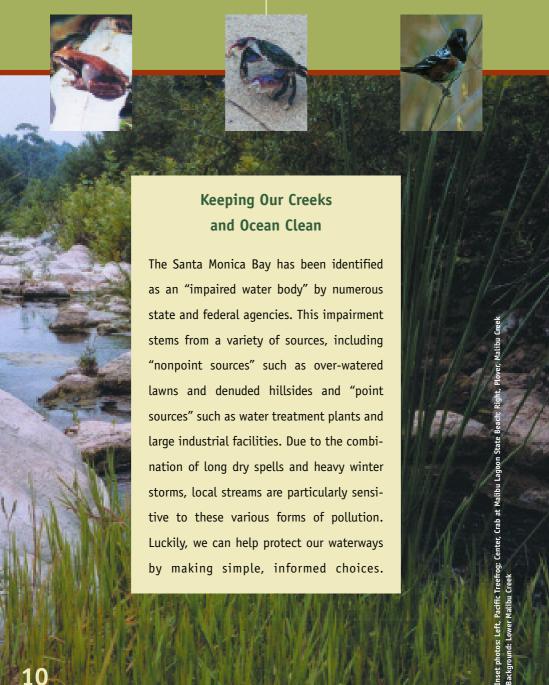
This Guide provides local residents with pages of useful information to help make watershed protection and preservation easier than ever. Not only will you find information on the watershed's many natural resources, you will also find great tips and information on how to improve your immediate environment – and even save money in the process. From public transportation to landscaping tips, you will find plenty of information on how to Live Lightly in your Watershed. Enjoy!







### The Great Outdoors



### **Urban Runoff**

Non-point source pollution has been identified as a major contributor to poor water quality in the Santa Monica Bay. "Non-point source" simply means that the pollution is coming from diffuse and often unidentified sources. These sources can contribute trash, bacteria, viruses, nutrients and excess sediments to our streets, creeks and eventually our ocean. When we over-water our lawns, hose down our sidewalks or wash our cars in the street, water flows down the gutter and into drains in the curb (called storm drains). In addition, rain events wash debris and pollutants off our streets and into these drains. This storm drain water (also called urban runoff) is not filtered before entering the ocean. Therefore, everything in the gutter eventually makes it to the ocean, AS IS. Your local government is helping to combat this problem with regular street cleaning, water filtration devices and enforcement. Here's what you can do:

- ★ Reduce the amount of water, fertilizers and pesticides you use. Excess water can carry contaminants directly to the ocean.
- Wash your car at the car wash or on a permeable surface such as the lawn to keep detergents and street trash from entering the storm drain system.
- Clean up after your dog, especially on sidewalks and other "hardscapes."
- Fit your roof with gutters and downspouts that discharge onto a permeable surface (such as grass or a sand-pit), or collect rainwater in a cistern or tank for fire protection and irrigation.
- \* Use a broom instead of the hose for outdoor clean-up.
- Dispose of all products properly. Street trash, used oil and hazardous materials often find their way into the storm drain system.
- Cover outdoor trash receptacles.
- Contact (888) CLEAN-LA to report sewage spills or illegal dumping.

Non-point sources can contribute trash, bacteria, viruses, nutrients and excess sediments to our streets and eventually our ocean.



### **Water Conservation**

What else can we do to help restore our creeks and ocean? One effective choice is to reduce the amount of water we use. This is particularly important since nearly all local potable water is imported from northern California. Here are a few options:

- Replace high volume flush toilets. Modern, low-flush models use less than 1/3 the water of old models, saving about 8,500 gallons per year for the average single-family household.
- Use a low-flow showerhead to save more than 14,600 gallons a year per household.
- Install drip irrigation in your garden. Water overflow carries street debris such as trash, motor oil, fertilizer and pesticides down the storm drain directly into the ocean.
- When it's time for a new washing machine, buy a watersaving model. Water-wise machines use 1/3 less water, half the energy, and require less detergent and washing additives.


Water utilities can provide assistance for making water conservation changes in your home. The Las Virgenes Municipal Water District (LVMWD) provides rebates for installing ultra low-flow toilets, free low-flow showerheads, and free water use home surveys to customers in Calabasas, Agoura Hills, Westlake Village, Hidden Hills, and unincorporated areas of western Los Angeles County. To encourage wise-water use as a lifetime practice, LVMWD provides water conservation tours for 5th grade students during their annual Outdoor Education program, and water conservation curriculum materials for in-classroom lessons. For more information, call the LVMWD at (818) 251-2200.

West Basin Municipal Water District provides \$50 rebates for Ultra-Low-Flush Toilets (ULFTs) to Malibu residents. These ULFTs use only 1.6 gallons per flush compared to the 3-7 gallons of older toilets. West Basin also provides \$100 rebates for High Efficiency Clothes Washers, as well as various rebates for commercial devices. For more information on any of the District's programs, please visit its web site at www.westbasin.org.

The Los Angeles County Waterworks District No. 29 also provides free water use surveys for its residential, commercial and land-scape customers in Malibu and Topanga. For more information on these programs, call the District at (626) 300-3351.



The City of Malibu's Clean Water Program works with local businesses and residents to eliminate pollution in our coastal waters. Malibu invites residents to become a member of the Clean Water Team and proudly display the mascot "Bu." For more information contact the Clean Water Program Coordinator at (310) 456-2489 x275. For information on water programs in your area, contact your local storm water manager (see pg. 60 for contact information).



hazardous to humans and marine life. To protect our famous beaches, we all need to consider our everyday impacts on the watershed.



### **Local Beach Jurisdiction**

Local beaches are under the jurisdiction of LA County Beaches and Harbors at (310) 457-2525 or www.beaches.co.la.ca.us or California State Parks at (800) 777-0369 or www.parks.ca.gov. These agencies can provide information about beach hours, rules and temporary closures due to unsafe water quality.

### **Beach Water Quality**

Disease-causing bacteria and viruses, called pathogens, are often found in high concentrations at beaches after rainstorms. To be safe, never swim within 100 yards of a flowing storm drain within three days after a rainstorm. Check out the latest **Beach Report Card** on the Heal the Bay website at www.healthebay.org for more information. Heal the Bay can also provide information on beach weather, volunteer beach cleanups, habitat restoration projects, and their Adopt-a-Beach program. You can contact them at (310) 453-0395.

For water quality information (including links to the Heal the Bay report card), visit the Surfrider Foundation website at www.surfrider.org/malibu. For information on water quality, surf reports and local events, contact the Malibu Chapter at (310) 451-1010. Contact Santa Monica BayKeeper at (310) 305-9645 or visit www.smbaykeeper.org for information on volunteering for the Kelp Restoration Project.

The Santa Monica Bay Restoration Commission provides a variety of information on local beaches, habitats and water quality.

Their website at www.santamonicabay.org contains links to coastal weather, beach amenities and recreational activities.

### **Public Access and Coastal Development**

For information on public access and coastal development, contact the California Coastal Commission in Ventura at (805) 585-1800 or www.coastal.ca.gov.

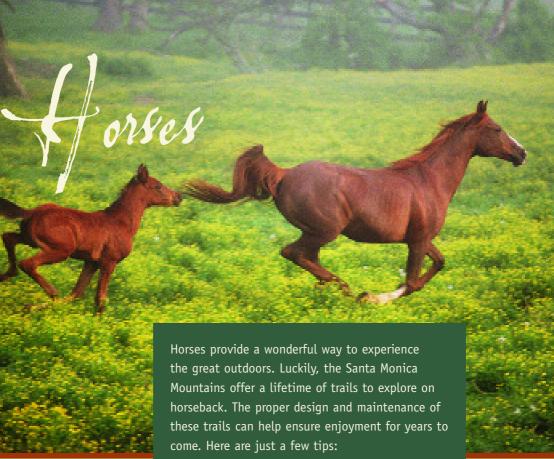
### Stranded/Beached Animals

To report a beached animal that appears to be sick, injured, or orphaned between Topanga Beach and Ventura County, contact the California Wildlife Center (CWC) at (310) 458-WILD or page CWC's Marine Mammal Rescue Coordinator at (310) 685-2919. To report a beached animal south of Topanga, contact the Whale Rescue Team at 800-39-WHALES. **Do not attempt to handle the injured animal yourself.** The Marine Mammal Protection Act ensures the protection of all marine mammals. For the safety of marine mammals and people, the public should stay 100 feet from a beached animal.

### Fishing from the Beach

Fish that live in the waters along the coast, especially bottomfeeders such as white croakers, often contain high levels of toxins. These toxins can be harmful to people who eat the fish on a regular basis. Health officials recommend limiting the amount of fish that is consumed from local waters and removing all fatty parts (where the chemicals, such as DDT, are concentrated) before cooking. For more information contact the Los Angeles County Department of Health Services Toxics Epidemiology Program at (213) 738-3220.





- Stay on existing trails, even when muddy. Going around the mud only creates a larger area devoid of vegetation and further compacts the soil. Creating a new trail can destroy native vegetation and weaken slopes, leading to erosion and possible landslides.
- New trails should be built along the grade and disrupt the minimum amount of vegetation. If a trail must be built on a steep slope, the trail should "switch back" down the grade.
- Use designated entry points for entering private and public land. Hundreds of "private" entrances to public parklands create a significant impact on native vegetation and wildlife patterns.

Many horse owners board their horses at locations throughout the mountains; some choose to keep horses at home. Whether you board or keep horses yourself, it is important to be aware of potential impacts on the watershed. Cleared, compacted areas such as corrals and riding rings can contribute to erosion and sedimentation of streams, while horse wastes can contribute nutrients and bacteria to waterways. These impacts can result in water quality impairments throughout the entire watershed, including landslides, loss of marine habitat and beach closures. Horse keepers know how to take care of their horses – here are a few tips to take care of the watershed as well:

- \*After it rains, evaluate the flow of water on your property. Does water drain from the manure pile? Is it pooling in certain areas? Is water running into the creek? Any of these can potentially create pollution in our waterways. Always control runoff from your facility.
- If water, sand, dirt, bedding or manure is traveling off-site, look to the source. Can manure and used bedding be stored elsewhere? Are they properly covered and maintained? Can the water be diverted to a vegetated, sand or gravel "filter"?
- ★ For small facilities, try composting manure. Composting can help manage the waste load, save pick-up fees and create safe/bacteria-free fertilizer.
- Follow all local, state and federal rules and regulations pertaining to building codes, stream setbacks, stream alteration, landscaping and manure management.

### **Helpful Contacts**

### **Trails**

Santa Monica Mountains Trails Council: (818) 222-4531 or www.smmtc.org Equestrian Trails Incorporated: (818) 362-6819 or www.etinational.com National Park Service/Santa Monica Mountains National Recreation Area Visitor Information: (805) 370-2301 or www.nps.gov/samo

### Creating and Maintaining a Horse Facility

Resource Conservation District of the Santa Monica Mountains: Call (310) 455-1030 for a copy of the Stable and Horse Management Manual.

Los Angeles County Regional Planning: (213) 974-6422

California Coastal Commission Ventura Office: (805) 585-1809

U.S. Army Corps of Engineers: (213) 452-3425



# Farks and Fublic land





The Santa Monica Mountains provide a lifetime of outdoor exploration. The National Park Service distributes a wonderful hiking and outdoor educational guide every season called *OUTDOORS*. Contact the National Park Service or stop by the Resource Conservation District of the Santa Monica Mountains at 122 N. Topanga Canyon Drive, Topanga for a free copy.

Remember to follow all park rules and regulations. These restrictions ensure that public lands will always be available for our use. More importantly, they protect the streams, plants and wildlife we come to enjoy.

### Local Parks and Public Land

### National Park Service: (805) 370-2301 or www.nps.gov/samo

Circle X Ranch - camping, hiking, picnicking, guided walks

Paramount Ranch - western town movie set, picnicking, equestrian and hiking trails Rancho Sierra Vista/Satwiwa Native American Indian Natural Area - hiking, equestrian and mountain bike trails, cultural center, guided hikes

Rocky Oaks - hiking and equestrian trails, picnicking

Solstice Canyon - hiking, picnicking

Cheeseboro/Palo Camado Canyons - hiking, equestrian and mountain bike trails

### California State Parks, Angeles District Office: (818) 880-0350 or www.parks.ca.gov

Leo Carrillo State Park - camping, campfire programs and hikes

Malibu Creek State Park - camping, picnicking, fishing, hiking, bicycling, equestrian trails, naturalist walks and group programs

Malibu Laqoon State Beach/Historic Adamson House - tours, museum, bird walks Point Mugu State Park - camping, picnicking, hiking, bicycling, equestrian trails Topanga State Park – hiking, equestrian and mountain bike trails, docent-led walks Will Rogers State Historic Park - theater, guided tour of ranch house

### Santa Monica Mountains Conservancy: (310) 589-3200 or www.smmc.ca.gov

Franklin Canyon Ranch/Sooky Goldman Nature Center – hiking, naturalist programs Temescal Gateway Park - hiking, picnicking, overnight group camping

### Mountains Restoration Trust: (818) 591-1701 or www.mountainstrust.org

Cold Creek Canyon/Valley Preserve - interpretive plant and bird walks, private tours

**UCLA Stunt Ranch Santa Monica Mountains Reserve:** (310) 206-3887 or http://nrs.ucop.edu/reserves/stunt.html

Environmental research and education

TreePeople: (818) 753-4600 or www.treepeople.org

Coldwater Canyon Park - plant nursery, hiking

City of Agoura Hills, Department of Community Services (818) 597-7361 or www.ci.agoura-hills.ca.us

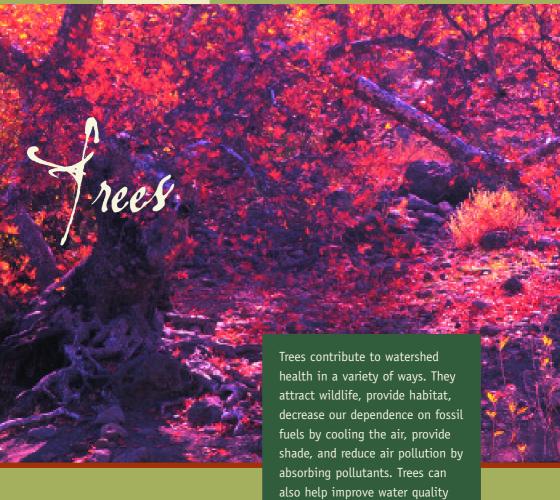
Information on calendar events, sports, camps, classes, fitness, trips, and programs for all ages (tots to seniors)

City of Calabasas, Community Services: (818) 880-6461 or www.cityofcalabasas.com

City of Malibu, Department of Parks and Recreation: (310) 317-1364 or

Information on State Park, Malibu Equestrian Center, and Summer Tennis Camp Charmlee Wilderness Park - Full Moon Hikes and Docent Naturalist Training





and reduce flooding by intercepting rainfall and polluted storm water runoff. If that weren't

enough, trees add a "natural" feel to our urban areas, and can even increase our property values.

### Tree Maintenance

Tree maintenance can have a long-term impact on your property as well as the rest of the watershed (think of the root system, pollen, leaves, etc.). Before trimming, remember that leaves provide the food for the tree; removing them causes stress. Here are a few tips:

- As a general rule, pruning of major limbs (never more than 15% per year) should be done in the rainy season to ensure proper hydration of the tree and to avoid disturbing nesting birds and squirrels. Remind your tree trimmer to work around nests. Because trees can react differently to pruning, it's best to consult a certified arborist before a major pruning to keep your tree healthy.
- ★ Topping off or removing certain native trees such as oaks, California walnuts, and western sycamores is illegal under city and county ordinances. For questions, contact your local arborist or forester (see pg. 60 for city/county specific contact info).
- ➡ Allow some leaf litter to accumulate rather than sending it to the landfill. Fallen leaves and branches provide nutrients to the soil and surrounding ecosystem.
- Ask your professional landscaper for a "tree protection plan" or alternatives to tree removal when landscaping private property.

### Trees on Public Land

Trees on the public right-of-way are under the jurisdiction of your local city or county's department of public works, road maintenance division. You may request removal or trimming of public trees (when the tree covers a street sign or impedes street access), report public trees that appear to be diseased or dying, or request that new trees be planted in your neighborhood. This is also the agency to contact when tree roots have displaced a sidewalk. See pg. 60 for city/county specific contact information. Contact your local Police or Sheriff's Department to report illegal or un-permitted tree trimming activities on public or protected trees.



TreePeople www.treepeople.com (818) 753-4600

Resource Conservation District of the Santa Monica Mountains www.rcdsmm.org (310) 455-1030

American Society of Consulting Arborists www.asca-consultants.org (301) 947-0483

USDA Urban Forestry Research http://cufr.ucdavis.edu (530) 752-7636




### Living with Wildlife

Living close to wildlands, you've probably already noticed that your backyard can be home to many different kinds of wildlife. More familiar native species include the ground squirrel, coyote, mule deer, raccoon, red-tailed and red-shouldered hawk, and bobcat. Threatened and endangered species include the California red-legged frog, tidewater goby and steelhead trout. It is important to respect and appreciate these creatures, and to seek ways to live in harmony with them and their natural environment. Remember that you live in a wild area; if you create the right habitat (scrubby bushes to hide under, smelly trash), expect "quests" to show up!

### For the health of domestic and wild animals...

- Do not allow pets to roam in wildlands, where they may pick up diseased ticks and fleas, encounter rattlesnakes, and disturb or harm native wildlife.
- If you want to discourage wildlife from living near your house, eliminate nesting sites by filling holes, mending screens, and removing piles of wood, brush, and rocks after any wild animals have finished nesting. To check if a site is currently in use by wildlife, sprinkle flour near the entrance and for several days check for animal tracks.
- ★Don't leave pet food outside. This can create a dependency on humans and cause conflicts between wildlife and people.
- ★Make sure garbage cans and compost bins are covered and secure. Attempt to remove the source of temptation, rather than the animal itself.
- ★Be aware that dumping unwanted animals like goldfish, crayfish and minnows (from a recent fishing trip) into streams has serious consequences. These creatures compete with our native amphibians for food and space, and can have drastic impacts on their longevity and well-being.
- Avoid using pesticides, which are non-discriminate and may end up harming pets and animals/plants down the creek. Call the RCDSMM at (310) 455-1030 for suggestions on non-chemical means of deterring wildlife.
- ★If you find a baby bird that has fallen from its nest, carefully put it back. A mother bird will not reject a chick just because it has come in contact with humans. If you find an uninjured baby squirrel, place it in a shallow, towel-lined box at the base of the tree and leave it undisturbed for 4-6 hours so the mother may take it back to the nest. Do not give injured animals any food or water.
- ★To report sick, injured, or orphaned wild animals, contact the California Wildlife Center at (310) 458-WILD. Do not attempt to feed, trap, harm, or handle any wild animal!
- For domestic animal problems, or to report dead animals, contact the LA County Department of Animal Care & Control at (818) 991-0071.



### **Threatened and Endangered Species**

It is illegal to harm any animal listed as threatened or endangered by the California Department of Fish and Game or the U.S. Fish and Wildlife Service. "Harm" includes disturbing habitat in any way (i.e. cutting down a tree with nests) as well as more direct harm (i.e. hunting or fishing). To report the sighting of an endangered plant or animal species, including a mountain lion, contact the California Department of Fish and Game South Coast Region Headquarters at (858) 467-4201.

### To attract wildlife to your yard...

- ★Invite a diverse group of lizards, birds, and butterflies to your garden by selecting native plants that flower and bear fruit at different times of the year. Refer to the landscaping section on pg. 35 for helpful contacts.
- ★If you choose to have a bird-seed feeder, remember to clean up loose seed to avoid attracting everything from rats to coyotes. Hummingbird feeders should be cleaned and changed regularly (at least once a week) to avoid fermentation and mold growth.
- ★ Birds from hawks to hummingbirds can be seriously injured by windows.

  To make your windows more visible, avoid placing indoor plants near windows, hang a stained glass ornament, use window coverings, place a decal on the window, or hang wind chimes.
- \*Be aware that dead, dying and hollow trees can serve as valuable habitat for wildlife. Consider leaving standing dead and dying trees in your yard unless they pose a human safety or property hazard. Also, allow some leaf litter to accumulate on the ground.
- → Bats eat mosquitoes, moths and beetles. A single brown bat can catch more than 600 mosquitoes in an hour! To attract bats to your yard, install a bat house on a pole or building 15 feet or higher in an area that receives 6 or more hours of sunlight daily.
- ☼ Butterflies, birds and other wildlife are vulnerable to many pesticides and other chemicals. Minimize chemical use by practicing organic gardening. If you do use chemicals, always follow label instructions on usage and disposal carefully.
- When lighting your home, be sensitive to possible negative impacts on adjacent lands. Outdoor night lighting greatly disturbs wildlife foraging and movement patterns. Remember that the animals and plants around you are dependent on natural light electric lights disrupt their cycles and can shorten their lives.







### Around the House







### Air Quality and Energy

How are watershed health, air quality, and energy related? Electricity generation is the single greatest source of air pollution in the United States, contributing to smog, acid rain and global warming. Luckily, we have some personal control over the production of energy and our own air quality. By using public transportation, planting a tree, buying alternatively fueled vehicles or switching to "green" energy, we can all contribute to significant, positive changes in air quality.

### **Indoor Air Quality**

Many of us spend most of our time indoors. The quality of our indoor air, therefore, can have a significant effect on our overall health and well-being. Mold, off-gassing of paint, furniture and carpeting, and pet allergens can all affect the quality of your indoor air. For more information, contact the following resources.

- \*\* Call the **US Environmental Protection Agency**, Region 9 office at (415) 744-1219 for information on potential sources of indoor air pollution and ways to prevent poor indoor air quality.
- \*\* Contact the American Lung Association at (323) 935-5864 or visit www.lungusa.org for information on indoor air quality in the home and workplace.
- \*\*Consult Alpure Environmental Services, Inc. for information on non-chemical treatment of indoor mold at www.alpure.com or (866) 425-7823.

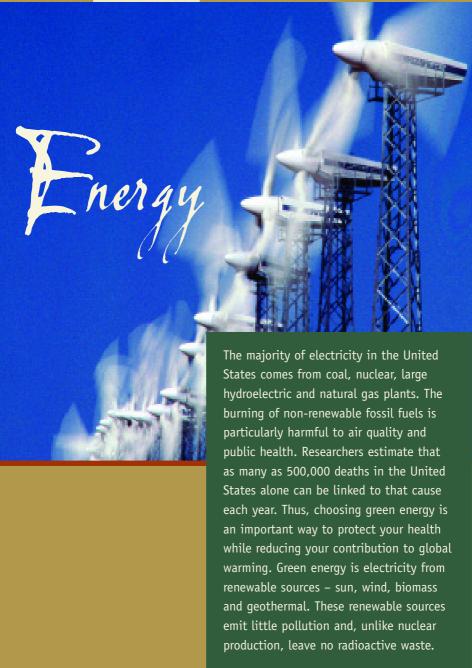
### **Outdoor Air Quality**

- \*\* For information on air quality, permitting/compliance or to lodge a complaint, contact the **South Coast Air Quality**\*\*Management District at (800) CUT-SMOG or www.aqmd.gov.
- \*\*Contact the Coalition for Clean Air at (213) 630-1192 or www.coalitionforcleanair.org to find out what is happening in Sacramento concerning our air quality.
- \*\* Check out the Environmental Defense Scorecard at www.scorecard.org for information on air quality and polluters in your community.
- \*\*Go to the Natural Resources Defense Council website at www.nrdc.org to learn about their Air/Energy Program, what is happening in Washington and to receive air-related publications.



In just one year, the electricity produced to power the average home in California creates the same amount of smog as an average car being driven from New York to Los Angeles. This energy production also creates the same amount of carbon dioxide (which causes global warming) as driving a car onethird of the way around the world.





### **Purchasing Green Energy**

To purchase renewable energy directly from your energy provider, contact the number on your energy bill. To learn more about creating renewable energy sources at home, contact the Consumer Energy Center of the California Energy Commission at 800-555-7794 or www.consumerenergycenter.org. The Energy Center can also provide information on renewable energy rebates and tax credits. If you feel that the creation of renewable energy sources should be a priority, contact your local state representatives and the governor.

### Governor Arnold Schwarzenegger

State Capitol, First Floor, Sacramento, CA 95814

### Senator Sheila Kuehl

23rd District, 10951 W. Pico Blvd., #230, Los Angeles, CA 90064

### **Assemblymember Fran Pavley**

41st District, 6355 Topanga Canyon Blvd., #205 Woodland Hills, CA 91367-2108

### **Energy Efficient Appliances**

Appliances, especially refrigerators, use a tremendous amount of energy. Buying products certified by the Energy Star Program guarantees that the product uses less energy by "powering down" when not in use. Energy Star certified products are available at all major retail outlets. For more information about the US Environmental Protection Agency's Energy Star program and products, go to www.energystar.gov or call (888) STAR-YES.

### **Energy Efficient Lighting**

Lights use about 12% of a home's electricity, so using efficient lighting inside and outside of the home can save you money and reduce air pollution. Energy efficient compact fluorescent lights work well inside, while low-pressure sodium (LPS) lamps work well outside. Motion sensors and shielded, downward reflectors work best in the mountains. By limiting outside "glare", you'll save energy costs, maintain a better relationship with neighbors, minimize disruption to wildlife, and preserve our view of the stars.




For additional information on renewable energy programs or products, contact:

Global Green USA (310) 581-2700 www.globalgreen.org

GreenE (888) 63-GREEN www.green-e.org

Shell Solar Industries (877) 777-8466 www.siemenssolar.com





rials such as steel framing can eliminate the need for toxic termite treatments.

### **Green Construction and Remodeling**


- \*\*The Green Building Resource Center, a partnership of the City of Santa Monica and Global Green, has samples of popular green building materials and provides free design advice. Contact them at (310) 452-7677 or http://www.globalgreen.org/gbrc.
- \* The City of Santa Monica's Residential Green Building Guide is downloadable at http://greenbuildings.santa-monica.org/whatsnew/moreinfo.html.
- \*\* The City of Austin, Texas has developed a green building sourcebook that provides installation guidelines, estimated costs, potential uses and schematic diagrams. The sourcebook is available on-line at www.greenbuilder.com/sourcebook.
- \*\* Building Green publishes the Green Spec\*\* Directory which provides up-to-date information on green building materials and products. Contact them at (802) 257-7300 or visit their website at www.buildinggreen.com to purchase the Directory or receive their newsletter.
- \*\* Energy saving building materials and appliances can be found on the web at www.energy-efficient-products.ebuild.com.

"Green" building also strives to minimize the amount of pollution and waste created during construction. This means using the least amount of raw materials, purchasing the least-toxic materials, and keeping all waste on-site until properly disposed of at a landfill or recycling center. Keeping construction waste on-site is also required by law. See your city's stormwater ordinance or contact your local stormwater manager to find out more about regulations that may pertain to your project (see pg. 60 for city/county specific contact information). In addition, ask around before hiring a contractor to find one that knows and follows all regulations concerning construction runoff. Even a "small" remodel can contribute a large amount of gravel, dirt and hazardous materials to the storm drain system without proper management.

### **Remodeling: Encountering Hazardous Materials**

Keep in mind that asbestos and lead compounds are found in the construction materials of many homes built before the late 1970's. These materials can be hazardous to your health if not managed properly. It is very important that only licensed and certified contractors manage asbestos and lead services. Contact the California State Contractor's License Board at (800) 321-2752 to find a licensed contractor. For a list of contractors certified to manage lead, contact the California Department of Health Services at http://www.dhs.ca.gov/childlead/html/B40-la.html or look under Lead Abatement and Removal Service in your local yellow pages. For general information about lead, contact the National Lead Information Center at (800) 424-5323.





to maintain a healthy watershed.

### Tips for Maintaining Your Septic System

- r

  ↑ Conserve water to reduce the amount of wastewater to be treated. Low-flow toilets can substantially reduce your water consumption.
- \* Have your system inspected regularly. Pumping may be required in as little as three years and as many as twelve.
- Add a low maintenance filter to the outlet of the tank. For several hundred dollars you can extend the life of your drainfield for years.
- \*Put food waste into the compost pile or trash. Food waste, including kitchen grease, can easily overwhelm your tank.
- \*\* Maintain a healthy bacterial count by keeping bleach, anti-bacterial soap, paints, solvents and pesticides out of the system. Toxic chemicals destroy the bacteria that keep the system working and can leach into the environment.
- \*\*Contact your local Building and Safety Division (see pg. 60 for contact information) to find out about permits and regulations.

### **Graywater Systems**

Graywater systems can filter and recycle the water from bathroom sinks, showers, and washing machines for irrigation of non-edible landscape plants. Along with its application to outside irrigation, graywater can also be used in some situations for toilet flushing. If you are building a new house or renovating an existing one and would like to improve your water efficiency, you may want to consider installing a graywater system. Please note that graywater systems are not authorized, available nor appropriate in all areas, and always require a high degree of expertise. As a first step, contact your local Building and Safety Division (see pg. 60 for contact information) to find out about permits and regulations.



Biosolutions – consultant (818) 991-9997

Topanga Underground – contractor www.topangaunderground.com (818) 597-2804

### **Local Pumpers**

A&B Plumbing (310) 456-8550

Andy Gump (818) 362-5996

Atlas Pumping (310) 605-1700

McDermott (310) 456-1173

Wastec (800) 799-2783


### **Graywater Contacts**

Rocky Mountain Institute www.rmi.org/sitepages/ pid287.php (970) 927-3851

Ecowaters Project www.cepp.cc (978) 318-7033

Oasis Design www.oasisdesign.net (805) 967-9956





AND the watershed.

# Water-wise Landscaping

- \*\*To reduce the use of water, fertilizer and pesticide around your home, landscape with attractive and low-maintenance native plants (see pg. 36 for a list of recommended native plant species). Native plants are more tolerant of drought conditions and are better suited to the local soils and pests.
- \*\*Minimize irrigation by grouping plants according to watering needs and consider installing timer and/or weather controlled drip irrigation to help prevent over-watering. Avoid watering and planting within oak tree driplines.
- \*\* Contact your local nursery to help identify the type of soil in your yard. Adjust your irrigation and/or plant selection to match or amend the soil for optimal water efficiency.
- \*\* Mulch your plants to keep the roots cool and prevent water evaporation. Among the many excellent mulch materials is "Community Compost", produced at the Rancho Las Virgenes Composting Facility. Mulch for households is FREE to anyone on Saturdays from 8:00 am to 1:00 pm. For bulk supplies, call Las Virgenes Municipal Water District at (818) 251-2200.
- \*\*Need help creating your water-wise garden? "How-to" landscape classes are offered by organizations throughout the area, including the Las Virgenes Municipal Water District. Call (818) 251-2164 for information and reservations. Las Virgenes Municipal Water District's website (www.LVMWD.com) also includes ideas for integrating native species into your landscape, complete with photos. Smart gardening information and free workshop schedules can also be found at www.smartgardening.com.

#### **Non-Native Plants**

- \*\*Non-native plant species displace native plants, reduce biodiversity and eliminate wildlife habitat. The Weed Management Area (WMA) of Los Angeles County was created to address these concerns and to encourage the responsible management of natural resources. For more information on the WMA, call (626) 575-5462 or visit http://acwm.co.la.ca.us.
- \*\*Consider replacing non-native plants with native alternatives. For example, invasive pampas grass and fountain grass can be replaced with native deer grass (Muhlenbergia rigens), spiny rush (Juncus acutus), or giant wild rye (Leymus condensatus). Weedy myoporum can be replaced with native coffeeberry (Rhamnus californica), hollyleaf cherry (Prunus ilicifolia), toyon (Heteromeles arbutifolia), or California wax-myrtle (Myrica californica). Non-native periwinkle and cape ivy are easily exchanged for native wild grape (Vitis girdiana), snowberry (Symphoricarpos mollis), or California blackberry (Rubus ursinus). Trade invasive iceplant for native yarrow (Achillea sp).

# Helpful Landscaping Contacts

California Native Plant Society (818) 881-3706 www.cnps.org

Matilija Nursery (805) 523–8604 www.matilijanursery.com


Theodore Payne Native Plant Nursery (818) 768-1802 www.theodorepayne.org

SmartGardening

Workshops (888) CLEAN-LA, press #5 www.smartgardening.com



Around the House



# Landscape Naturally

# Plants to Avoid when Landscaping: Highly Invasive Ornamentals

				ME

Acacia sp.

Ageratina adenophora Ailanthus altissima Aptenia cordifolia

Arundo donax Asphodelus fistulosus Carpobrotus edulis

Cortaderia jubata/atacamensis Cynodon dactylon Cyperus involucratus Delairea odorata Eucalyptus globulus Lobularia maritima Mesembryanthemum crystallinum Common iceplant Myoporum laetum

Parthenocissus quinquefolia Pennisetum clandestinum/ Kikuyu grass, Phalaris aquatica

Ricinus communis Schinus molle/terebinthifolius Spartium junceum Tropaelolum majus Vinca major

Washingtonia sp.

#### COMMON NAME

Acacia. Sidney golden wattle Eupatory Tree of heaven Red apple, heartleaf iceplant Giant reed Onion weed Hottentot fig, Highway iceplant Pampas grass Bermuda grass Umbrella sedge Cape ivy, German ivy Blue gum eucalyptus tree Sweet allysum Myoporum Virginia creeper Fountain grass

Harding grass Castor bean Pepper tree Spanish broom Nasturtium Periwinkle Palm tree

Recommended Plants: Native Plants for Landscaping (fire resistant plants to control erosion and attract native wildlife):

#### SCIENTIFIC NAME

Juglans californica Myrica californica Platanus racemosa Quercus agrifolia Quercus lobata Sambucus mexicana Umbellularia californica

#### Large Shrub

Baccharis pilularis Ceanothus sp. Heteromeles arbutifolia Malosma laurina Prunus ilicifolia Rhamnus californica Rhamnus ilicifolia Rhus integrifolia Ribes speciosum Quercus dumosa

#### Small/Medium Shrub Isoméris arborea

Lonicera subspicata Mimulus sp. Ribes aureum Rosa californica Trichostema lanatum

#### Small Plant/Ground Cover

Achillea sp. Aguilegia formosa Coreopsis maritima Delphinium cardinale Dudleya sp. Eriogonum sp. Eriophyllum sp. Linum lewisii Mahonia repens Penstemon sp. Ribes viburnifolium Salvia spathacea Sedum sp. Sisyrinchium bellum Stipa sp.

Zauschneria sp.

#### COMMON NAME

California walnut California wax-mvrtle Western sycamore Coast live oak Valley oak Elderberry California laurel, bay

Covote brush California lilac Toyon Laurel sumac Hollyleaf cherry Coffeeberry Hollyleaf redberry Lemonadeberry


Fuschia-flowered gooseberry Scrub oak

Bladderpod

Chaparral honeysuckle Monkeyflower Golden currant Wild rose Woolly blue-curls

Yarrow Columbine Sea dahlia Scarlet larkspur Live-forever Buckwheat Golden yarrow Blue flax Creeping barberry Penstemon Evergreen currant Hummingbird sage Stonecrop Blue-eyed grass Bunchgrass California fuschia

Right, Chaparral Yucca Background: Indian Paintbrush eft, Plummer's Mariposa Lilv; Foothill Lupine;



# **Erosion Control and Slope Stabilization**

Many hillside lots have been cleared of the natural vegetation that once stabilized the slope. To control erosion (detachment and movement of soil by wind, water or gravity), use native plants and grasses with elaborate root systems of varying depths (see pg. 36 for a list of recommended native plants). Deep root systems allow native plants to survive in severe drought conditions as well as hold the soil in place.

Slopes and stream banks need special attention. Slopes that are too steep (greater than a 3:1 ratio) inhibit plant growth, creating a bare bank. Landowners should consider re-grading in order to promote bank stability. Biodegradable netting and erosion control blankets can help to stabilize slopes and prevent sediment pollution in our mountain streams.

Before undertaking any grading or re-grading, check with your local building department (see pg. 60 for contact information). Each municipality has regulations that limit the amount and time of year of grading to decrease the loss of soil and potential runoff to critical water bodies.

# Helpful Erosion Control Contacts

Resource Conservation
District of the Santa
Monica Mountains
(310) 455-1030
www.rcdsmm.org

Natural Resources Conservation Service (805) 386-4489 www.nrcs.usda.gov



# Fuel Modification for Fire Safety

When landscaping, be aware that many native shrubs also provide large fuel supplies for fire. It is therefore very important to properly plan and maintain your garden to protect your home. Here are a few tips:

- \*\*Create a "fire-free" zone around your house by using less flammable vegetation within 30 ft. of buildings.
- \*Mow non-native annual grasses regularly in the spring and summer before weeds go to seed.
- \*\*Remove interior and bottom branches of shrubs to "thin out" fuel sources yet maintain shape.
- \*\*Cut back sage and other appropriate species before the fire season.
- \*\* Use fire retardant, low growing plants between the larger shrubs, including native bunchgrasses.
- \*\*See the "tree maintenance" section on pg. 21 for tips on trimming your trees.
- ★ Contact the Los Angeles County Fire Department's Fuel

  Modification Unit in Azusa at (626) 969-5205 for help planning an appropriate fuel modification zone around your house.





# **Buying Green**

Here are a few things to consider on your next trip to the store:

- \*Does the product produce pollution?
- \*\* Does the product require special disposal due to hazardous or other properties?
- \*Is the product reusable? Recyclable?
- \*Does the product contain recycled material?
- \*\*Are the raw materials derived from a renewable resource?

  Does its production benefit the local economy?
- \*\* Is the manufacturer in compliance with all environmental regulations?

dispose of hazardous products and electronic waste at a Household Hazardous Waste Roundup near you. Roundup schedules can be found at http://ladpw.org/epd/hhw/schedule.cfm or by calling (888) CLEAN-LA.

Always properly

If you are concerned about the use of toxics, look for the many alternative products on the market today. If an alternative product is unavailable and you need to buy a conventional product, look for specific statements such as non-toxic, free of ammonia and phosphates, readily biodegradable, recyclable container and cruelty free. Be sure to follow any label instructions such as "be sure room is properly ventilated" and "wear eye protection and/or gloves." These warnings, along with statements such as danger, poison, warning, harmful if swallowed, flammable, corrosive, irritant or caution indicate that a product is hazardous.

# **General Resources for Buying Green**

Look for resource efficient products with low volatile organic compounds (VOCs), high recycled content and durability.

- \*\* Living Green sells everything for the home, including green building materials. Visit them in Culver City at (310) 838-8442 or www.livingreen.com.
- \*\* Gaiam sells a variety of products for a healthy lifestyle, from yoga gear to low-flow showerheads. Contact them at (877) 989-6321 or visit www.qaiam.com.
- \*\* Lifekind Products sells organic and naturally safe mattresses, bedding, and other household products. Contact them at (800) 284-4983 or visit www.lifekind.com.
- \*\* Peach Hill Soils sells environmentally friendly gardening and home landscaping supplies. Visit them in Moorpark or call (805) 529-6164.

#### Grocers

Look for organic, seasonal, locally grown foods at:

- \*\* Certified Farmers' Markets (see pg. 53 for locations and times)
- \*\* PC Greens at 22601 Pacific Coast Highway, Malibu. Contact them at (310) 456-0353.
- \*\* Lassen's Natural Foods at 2869 E. Thousand Oaks Blvd, Thousand Oaks. Contact them at (805) 495-2609.
- \* Whole Foods Market at www.wholefoodsmarket.com
- \*\* Trader Joe's at www.traderjoes.com
- \*\* Pet Max Naturals makes and sells natural supplements and organic food for dogs. Contact them at (888) PET-MAX1 or www.petmax.com.

#### **Paper Products and Office Supplies**

Look for products with post-consumer recycled content, non-chlorine bleaching and tree-free fibers such as kenaf, denim or hemp.

- \* The Real Earth at (310) 457-6331 or www.treeco.com
- \*\* Staples at www.staples.com and Office Depot at www.officedepot.com; be sure to specify your buying criteria.

#### Clothes Cleaners

Look for a "dry" cleaner that does not use the chemical perchloroethlyne, sometimes referred to as "natural cleaning."

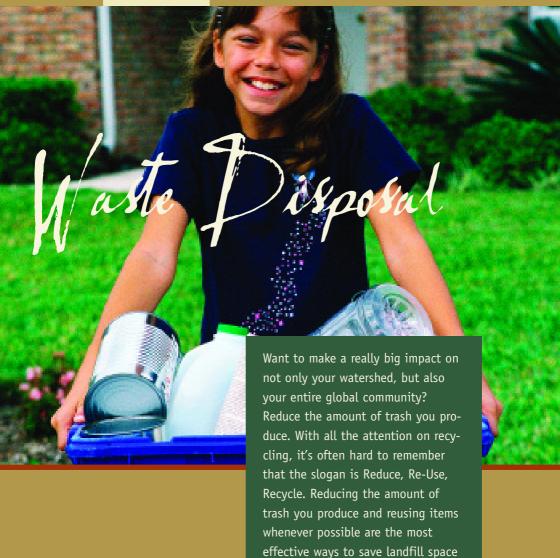
- \*\* Parkway Cleaners at 23643 Calabasas Rd, Calabasas, phone (818) 222-1370
- \*\* Tic Toc Cleaners at 5735 Kanan Road, Agoura Hills, phone (818) 889-8904
- \*\* Trancas Cleaners at 30765 PCH, Malibu, phone (310) 457-6805
- \*\* Cleaner by Nature at 2407 Wilshire Blvd, Santa Monica, phone (310) 315-1520
- \*\* Contact the South Coast Air Quality Management District's Dry Cleaning Program at www.aqmd.gov or (909) 396-3125 or (909) 396-3301 for new "natural" cleaners in your area.

list of retail outlets, products and services available in your area. An unlisted store may carry similar products; please check with them directly. Neither the Malibu Creek Watershed Advisory Council nor the sponsors of this Guide endorse the products or services listed in this guide. Be sure to verify availability before making the trip.

This is only a partial



Around the House



and conserve natural resources.

#### Trash

- \*\*Tell the cashier you don't need a bag for small items. If you do take a bag, re-use it as a trashbag or recycling receptacle.
- \*Leave out the disposable napkins and utensils if you're on the way home.
- \*\* Keep a coffee mug or sports bottle in the car. Some retailers offer a discount if you bring your own cup.
- \*\* Make sure your trash makes it into the trash truck. Trash blown out of the car or curbside bin ends up in the storm drain system, which flows directly to the ocean unfiltered.
- \*For regular trash pickup schedules, to order new bins, or to arrange for a bulky item pickup, contact your trash hauler at the number on your monthly bill.
- \*\*Some solid waste can't go in the trash. Items such as anti-freeze, paint, pesticides, batteries and electronic waste can be disposed of at a free Household Hazardous Waste Roundup sponsored by LA County. Call (888) CLEAN-LA or visit www.888CleanLA.com for information about the next Roundup in your area.

# Recyclables

Accumulating some trash is inevitable. Luckily, much of our trash is recyclable. Most trash haulers accept aluminum/tin/steel cans, glass bottles and jars, plastic containers with necks, newspaper, mixed paper and cardboard. For specific information on what can be recycled in your area, contact the number on your trash hauler bill.

- \*\* For general information on recycling in your neighborhood, visit the County's Environmental Resources website at www.888CleanLA.com or call (888) CLEAN-LA.
- \* There are over 650 used oil recycling centers in Los Angeles County. To find the one nearest you, visit www.888CleanLA.com or call (888) CLEAN-LA and enter your zip code.

# Composting

Composting helps convert "browns" (leaves, wood chips, branches, straw) and "greens" (food scraps, grass and garden waste) into useable fertilizer. It's easy, reduces landfill waste and provides a wonderful source of nutrients for your garden.

- \*\* Re-use your old outdoor trashcan as a compost bin.
- \* Add garden trimmings, vegetable scraps, egg shells, coffee grinds and grass. Leave out the meats, fats and cheeses.
- \* Provide aeration and sunlight by mixing up the soil every 2 weeks.
- \*\* Visit www.smartgardening.com or call (888) CLEAN-LA for information on free workshops across the County. Discounted composting materials are available during workshops.
- ★ Home composting materials are also available at many stores. Try Gaiam at www.gaiam.com or 877-989-6321 and Green Culture at www.composters.com or 877-204-7336.







Get Involved



# **Outdoor Education Programs**

The programs below provide both adults and children with the opportunity to experience our watershed with the help of an educator. If you would like to become a volunteer docent yourself, or simply learn from the best, please contact the organizations below.

- ★The Cold Creek Docents of the Mountains Restoration Trust lead ecology and archaeology walks through the Cold Creek area and the UCLA Stunt Ranch Santa Monica Mountains Preserve for both adults and children. To train as a docent or sign up for a docent-led walk, contact them at (818) 591-1701 or http://www.lafn.org/community/mrt/docents.html.
- **★The Malibu Creek Docents** lead interpretive nature hikes at Malibu Creek State Park. Contact them at (818) 889-6238.
- ★The Resource Conservation District of the Santa Monica Mountains offers school programs at Malibu Lagoon State Beach, Topanga State Park, and Sepulveda Basin. Contact them at (310) 455-1030 ext.103.
- **★Charmlee Wilderness Park** offers a volunteer docent program, school and group nature programs and a variety of public hikes and interpretive programs. Contact them at (310) 457-7247.
- ➤ Santa Monica Bay Audubon Society provides docent-led birding sessions at Malibu Lagoon and Solstice Canyon for both adults and children. Visit them at http://home.att.net/~cqbraqqjr/index.htm for more information.
- ★The Children's Nature Institute provides docent-lead family nature walks throughout the watershed. To become a docent or take a walk, contact them at (310) 998-1151 or www.childrensnatureinstitute.org.
- **★The Topanga Canyon Docents** provide interpretive guidance and environmental education in Topanga State Park. Contact them at www.tc-docents.org to become a docent.
- ★The Santa Monica Mountains National Recreation Area (part of the National Park Service) provides numerous outdoor educational school programs. For more information, contact them at (805) 370-2301 or www.nps.qov/samo/educate.
- ★The Malibu Lagoon Museum Association's volunteer docents provide guided tours of the Adamson House and Malibu Lagoon Museum. To become a docent or schedule a tour, contact them at (310) 456-8432 or www.adamsonhouse.org.
- Can't make it to one of the parks? Learn about the watershed and the Santa Monica Bay at the Santa Monica Pier Aquarium (formerly the Ocean Discovery Center) at 1600 Ocean Front Walk, under the Santa Monica Pier. For information visit www.healthebay.org/smpa.



# Top Ten Ways to Protect Your Watershed

There are simple things that you can do **everyday** to live a little more lightly in your watershed. Here are just a few.

#### **Buy Thoughtfully.**

Your dollar holds a lot of power. Buying local, organic, recycled goods helps close the loop and conserve natural resources.

#### Keep Your Trash in the Trash Can.

Use receptacles with locking lids, or store garbage bins in the garage. Try keeping a trash bag in your car – contained trash won't accidentally blow out the window or fall onto the street (and end up in Santa Monica Bay).

#### Wash Your Car at the Car Wash.

Washing on the street sends soap and greasy water to the storm drain system, which empties directly to the ocean unfiltered. If washing at home, be sure to park your car on a permeable surface such as grass.

# Replace Your Regular Water Devices with More Efficient Ones.

Using low-flow showerheads, ultra-low-flush toilets and high efficiency clothes washers saves you money and reduces the load on water treatment systems.

#### Dispose of Pesticides, Paints, Batteries, Antifreeze and Oil

at County Hazardous Waste Roundups (888-CLEANLA). If placed in the trash, these common household goods can leak and contaminate regular trash destined for the landfill.





#### Use Natural Means of Lighting, Heating and Cooling.

Open the windows, pull down the shades, put on a sweater. Reducing the amount of oil and gas we use can help us save money on energy bills and reduce atmospheric pollutants.

#### Practice Organic Gardening.

Toxic chemicals can find their way into a creek via runoff and erosion, and can unintentionally harm pets and native wildlife.

#### Reduce the Lawn; Plant with Native Species Instead.

Lawn requires a high amount of water, fertilizer and pesticide (which can be very expensive!). Native plants require little input and can provide habitat for wildlife.

# Attach "Doggie Bags" to Your Dog's Leash.

After watering or rain, dog waste runs directly into the storm drain system. Having baggies available makes clean-up easy.

#### Walk, Bike or Skate to One Errand a Week.

Foregoing the car saves gas, reduces stress and helps us connect with our natural environment.







Community Resources





#### Farmers' Markets

Shopping at farmers' markets is a wonderful way to buy fresh, organic California produce directly from the farm. Organic vegetable farmers use no synthetic pesticides or fertilizers, while organic meat and dairy farmers use no antibiotics or growth hormones. Some farmers use the label "chemical-free" to indicate that they farm organically, but have not yet completed the three-year certification process.

#### **Local Market Locations and Hours**

#### City of Calabasas

23504 Calabasas Road at El Canon Avenue Open every Saturday, rain or shine, all year, 8 AM to 1 PM (818) 591-8286

#### City of Thousand Oaks

Oaks Shopping Center on the corner of Wilbur Road and Thousand Oaks Boulevard Open 3 PM to 6:30 PM every Thursday, rain or shine (805) 529-6266


#### Pacific Palisades

Pacific Palisades Village at Swarthmore Avenue and Sunset Every Sunday, 8 AM to 1 PM (818) 591-8286

Contact the CA Certified Farmers Markets at www.ccfm.com or (818) 591-8286 for specific information about your local market or to find out about new markets in your neighborhood.







Autos and light trucks emit 20% of this country's carbon dioxide (CO2), the key ingredient in the "greenhouse effect." By trying a new means of transportation, you can help reduce traffic headaches and improve air quality. Taking the bus or train, walking or riding a bike, carpooling, or using an alternative fuel vehicle are all good choices. Here's more information on

how to make it happen.

### **Public Transportation**

- For travel almost anywhere in southern California, use the **Transtar trip planner** on-line at http://latranstar.tann.com. Enter your origin and destination and Transtar will provide the fastest and easiest means of getting there, including bus, rail, Amtrak or walking.
- The Metro Bus and Rail systems not only provide transportation between the cities of Westlake Village, Agoura Hills, Calabasas, Woodland Hills and Canoga Park they can take you anywhere in Los Angeles County. Schedules for the Metro Bus and Metro Rail are available on-line at www.mta.net or by calling (800)COMMUTE.
- Metrolink trains provide transit service to cities between 0xnard and Downtown Los Angeles. For more information, call (800) 371-LINK or check their website at www.metrolinktrains.com.
- LADOT Commuter Express (Bus # 423) offers express transit service between Downtown Los Angeles/USC and the Cities of Thousand Oaks, Calabasas, and Agoura Hills. For more information, call (818 or 310) 808-2273 or visit www.ladottransit.com. There are several Park & Ride locations along this route.
- The City of Calabasas offers residents additional transit services, including:

**Calabasas Fixed Route Shuttle Bus** – available for shuttle service in the Lupine Hills and Chaparral area. For information call (818) 878-4242 x289.

**The Old Town Trolley**, which runs on compressed natural gas (CNG), is available between Las Virgenes at Thousand Oaks, City Hall and Hidden Hills at Valley Circle Friday evenings to Sunday night free of charge.

Dial A Ride service – offers limited cab service within Calabasas and eleven locations outside the city to eligible seniors and disabled persons 24 hours a day, 7 days a week. More information is available by calling (800) 414-2144.

Additional information can be found on their website at www.cityofcalabasas.com/services.html under "transportation".

# Ridesharing

Contact your employer about ridesharing incentives. Many employers will compensate employees for carpooling and using public transportation. For more information contact Metro Commuter Services at (800) COMMUTE or www.metro.net/riding\_metro/commute\_services. This website also provides information on finding a carpool partner.

#### **Alternative Fuel Vehicles**

Electric, hybrid (gas and electric), and other alternative fuel vehicles can reduce pollution and save you money over time. Electric vehicles are chargeable at home and many other locations, create very little pollution, and allow a single person to ride in the carpool lane. Hybrid vehicles emit fewer emissions than regular cars and can get more than 45 miles to the gallon. To find out more about environmentally friendly vehicles, including what models are available in your area, visit the American Council for an Energy-Efficient Economy's www.GreenerCars.com.



# Bryanizations and Agencies Active Locally

Many of these organizations depend on volunteers to help protect and preserve our natural resources. Please contact them directly to contribute your time or other resources to their worthy missions.

**The California Native Plant Society** is a non-profit organization of amateurs and professionals with a common interest in California's native plants. Contact the Los Angeles-Santa Monica Mountains Chapter at www.cnps.org or (818) 881-3706.

California Wildlife Center rescues, rehabilitates and releases imperiled native wildlife. Contact them at (310) 458-WILD or www.californiawildlifecenter.org.

**CalTrout's** mission is to protect and restore wild trout and native steelhead and the waters they inhabit, and to create high quality angling opportunities for the public. For information on activities in the Santa Monica Mountains, contact the South Coast Manager at (818) 865-2888 or visit their website at www.caltrout.org.

**Environmental Defense's** Los Angeles office focuses on issues of environmental justice. For more information contact them at (213) 386-5501 or visit their website at www.environmentaldefense.org.

**Global Green USA**, the United States affiliate of Green Cross International, encourages collaborative approaches to environmental challenges. Contact their local office at (310) 581-2700 or visit their website at www.globalgreen.org.

**Heal the Bay** is dedicated to making Santa Monica Bay and Southern California coastal waters safe and healthy for people and marine life. Contact them at (310) 453-0395 or visit www.healthebay.org.

**The Mountains Restoration Trust** is committed to protecting and enhancing the natural resources of the Santa Monica Mountains. Learn more at www.mountainstrust.org or contact them at (818) 591-1701.

**Natural Resources Defense Council** focuses on clean air, global warming, wildlands and many other natural resource issues. To learn more, contact them at (310) 434-2300 or visit their website at www.nrdc.org.

**Physicians for Social Responsibility** is dedicated to creating a world free of nuclear weapons, global environmental pollution, and gun violence. Contact the Los Angeles affiliate at (213) 689-9170 or www.psrla.org.

**The Resource Conservation District of the Santa Monica Mountains** is dedicated to conserving and enhancing the natural resources of the District. Contact them in Topanga at (310) 455-1030 or visit their website at www.rcdsmm.org.

Santa Monica Bay Audubon Society helps fulfill the National Audubon Society's mission to conserve and restore natural ecosystems, focusing on birds and wildlife. Visit them at http://home.att.net/~cgbraggjr/index.htm for more information.

Santa Monica Bay Keeper's mission is to alert the public to potential environmental hazards in local coastal waters and to expose those who contribute in any way to the degradation of the system. Contact them at www.smbaykeeper.org or (310) 305-9645.

**The Santa Monica Bay Restoration Commission**, formerly known as the Santa Monica Bay Restoration Project, is dedicated to restoring and protecting the Santa Monica Bay and its resources. Contact them at (213) 576-6615 or visit their website at www.santamonicabay.org.

Santa Monica Mountains Conservancy works to buy, protect, and restore treasured pieces of Southern California to form an interlinking system of parks and open space accessible to the public. Contact them at (310) 589-3200 or visit their website at www.smmc.ca.gov.

**Santa Monica Mountains Trails Council** is devoted to representing all trail user groups in the Santa Monica Mountains National Recreation Area. Contact them at (818) 222-4531 or visit their website at www.smmtc.org.

**The Sierra Club** works to influence policies that affect our environment. To learn more about the Angeles Chapter, contact them at (213) 387-4287 or visit their website at www.angeles.sierraclub.org.

**The Southern California Wetlands Recovery Project** is dedicated to acquiring, restoring, and expanding coastal wetlands and watersheds throughout Southern California. Contact the Los Angeles County Watershed Coordinator at (213) 380-4233 ext. 20 or visit their website at www.scwrp.org.

**Surfrider Foundation's Malibu Chapter** strives to eliminate ocean pollution and barriers to public beach access. Contact them at (310) 451-1010 or www.surfrider.org/malibu.

**TreePeople** uses watershed management to restore watersheds and address serious urban issues, such as water and energy conservation, flood prevention and stormwater pollution. Contact them at (818) 753-4600 or visit their website at www.treepeople.org.





#### **State Agencies**

CA Department of Parks and Recreation, Angeles District www.parks.ca.gov (818) 880-0350 1925 Las Virgenes Road, Calabasas, CA 91302

Los Angeles Regional Water Quality Control Board www.waterboards.ca.gov/losangeles (213) 576-6600

320 W. 4th Street, Suite 200, Los Angeles, CA 90013

**CA Coastal Conservancy** 

www.scc.ca.gov (510) 286-1015 1330 Broadway, 11th floor, Oakland, CA 94612

CA Coastal Commission www.coastal.ca.gov (805) 585-1800 89 South California Street, Suite 200, Ventura, CA 93001

# **Federal Agencies**

US Army Corps of Engineers (Los Angeles District) www.spl.usace.army.mil (213) 452-3908 915 Wilshire Blvd., Los Angeles, CA 90017

**US Fish and Wildlife Service** www.fws.gov

Ventura office: (805) 644-1766

2493 Portola Road, Suite B, Ventura, CA 93003

Torrance office: (310) 328-1516

370 Amapola Avenue, Suite 114, Torrance, CA 90501

National Park Service Santa Monica Mountains National Recreation Area: www.nps.gov/samo (805) 370-2301 401 W. Hillcrest Drive, Thousand Oaks, CA 91360

US Environmental Protection Agency, Region 9 www.epa.gov/region9 (866) 372-9378 75 Hawthorne Street, San Francisco, CA 94105





# **City and County Contact Information**

In case of emergency, always call 911.

Los Angeles County: www.ladpw.org

Malibu/Lost Hills Sheriff Station: (818) 878-1808 (non-emergency) Department of Parks and Recreation (for locations, hours, activities): (213) 738-2961

Department of Public Works:

Septic Tank Regulations/Grey Water - Building and Safety

Regional Office: (818) 880-4150

Trash/Recycling/Compost - Environmental Programs Division:

(888) CLEAN-LA

Storm Water Issues/Regulations – Watershed Management Division:

(626) 458-4301

Street Trees/Sidewalks - Road Maintenance Division:

(323) 776-7552

Water Service In Malibu and Topanga – Waterworks District 29:

(310) 456-6621

City of Calabasas: www.cityofcalabasas.com

Malibu/Lost Hills Sheriff Station: (818) 878-1808 (non-emergency)

General Information/City Hall: (818) 878-4225

Arborist/Forester: (818) 878-4225

Building and Safety Office: (818) 878-4242 x236

Department of Public Works, Street Maintenance Division:

(818) 878-4242 x249

Parks and Recreation (for locations, hours, activities):

(818) 878-4225

Trash/Recycling/Compost: (818) 878-4225 Storm Water Manager: (818) 878-4242 x293

City of Malibu: www.ci.malibu.ca.us

Malibu/Lost Hills Sheriff Station: (310) 456-6652 (non-emergency)

General Information/City Hall: (310) 456-2489 Building and Safety Office: (310) 456-2489 x256

Department of Public Works, Street Maintenance Division:

(310) 456-2489 x264

Parks and Recreation: (310) 317-1364

Septic Tank Regulations/Gray Water: (310) 456-2489 x229

Trash/Recycling/Compost: (805) 495-7521 Storm Water Manager: (310) 456-2489 x247



City of Westlake Village: www.wlv.org

Malibu/Lost Hills Sheriff Station: (818) 878-1808 (non-emergency)

General Information/City Hall: (818) 706-1613

Arborist/Forester: (818) 706-1613

Los Angeles County Building and Safety Regional Office: (818) 880-4150 Department of Public Works, Street Maintenance Division: (818) 706-1613 Parks and Recreation (for locations, hours, activities): (818) 706-1613

Trash/Recycling/Compost hotline: (800) 579-4979

Storm Water Consultant: (800) 491-1720

City of Agoura Hills: www.ci.agoura-hills.ca.us

Malibu/Lost Hills Sheriff Station: (818) 878-1808 (non-emergency)

General Information/City Hall: (818) 597-7300

Arborist/Forester: (818) 597-7333

Building and Safety Office: (818) 597-7334

Department of Public Works, Street Maintenance Division: (818) 597-7327

Parks and Recreation (for locations, hours, activities): (818) 597-7361

Septic Tank Regulations, Los Angeles County Department of Environmental Health Services (818) 880-4121 (east of Kanan); (310) 317-1317 (west of Kanan).

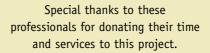
Trash/Recycling/Compost: (818) 597-7300 Storm Water Manager: (818) 597-7338

Las Virgenes Municipal Water District: (818) 251-2200 or www.lvmwd.com

West Basin Municipal Water District: (310) 217-2411 or www.westbasin.com



# design and photography



#### our designers



#### Persechini and Company

310-455-9755 www.persechini.com

# our photographers

#### Anthony Arendt Photography

www.anthonyarendtphotography.com 800-901-1509

cover-background; cover-center; 1-left/background; 6-7-left/background; 10-right; 18-background; 20; 24-25; 26-background; 48-49; 59-background; inside back cover-background

#### © Tom Gamache for Wandering Around Outdoors 818-880-4853

1-left/background; 5; 6-7-left/background; 8-9; 18-19-insets; 50-51

#### Richard Jackson

www.rjacksonphoto.com

#### Deidra Walpole Photography

www.deidrawalpole.com

7-center; 38-39; 40; 62

#### Andrea Warniment

andreawarniment@hotmail.com

cover-left; 1-left/center; 10-left/center/background; 13; 46-left/center/background; 59-insets; 61

#### our mapmakers

#### **Duvivier Architects**

Isabelle Duvivier/Bryan MacArthur www.lagreenmap.org www.idarchitect.com







Malibu Creek Watershed Advisory Council

The Malibu Creek Watershed Advisory Council is made up of a long list of representatives working to protect and preserve the health of the Malibu Creek Watershed and its nearby watersheds in the North Santa Monica Bay. These representatives helped create the 1995 Natural Resources Plan, which serves as a planning guide for overall watershed health. Led by the Resource Conservation District of the Santa Monica Mountains, the Council meets every other month to discuss watershed-related issues pursuant to this plan. The meeting is public; we welcome your attendance. To receive Advisory Council meeting notices, please contact Melina Watts,

Malibu Creek Watershed Coordinator, at the Resource Conservation District at (310) 455-1030, ext. 104 or mwatts@rcdsmm.org.

#### Production methods:

This document was printed with vegetable-based inks on Finch Casablanca Opaque recycled (20% post consumer waste) paper.

This guide will be updated in the future as new and helpful information becomes available. If you find mistakes or have something to add, please contact the Resource Conservation District of the Santa Monica Mountains at (310) 455-1030. Information will also be available on the Malibu Creek Watershed Advisory Council website at www.malibuwatershed.org.

NO POSTAGE NECESSARY IF MAILED IN THE





POSTAGE WILL BE PAID BY ADDRESEE

Malibu Creek Watershed Coordinator

of the Santa Monica Mountains **Resource Conservation District** 

122 N Topanga Canyon Blvd Topanga CA 90290-9807

card is 4" wide trim this part of the page off



# Please tell us what you think!

We would like this guide to be as useful as possible for you. After looking through it, and perhaps using it a few times, please answer the questions below and send back to us, **free of charge**. Your answers will help us make the next revision even more helpful for Living Lightly in Your Watershed.

card is 4" wide trim this part of the page off

watershed before receiving the Living Lightly Guide (LLG)?  (1 being not very knowledgeable, 10 being very knowledgable)	)
How knowledgeable do you consider yourself to be now, after receiving the LLG? (1 being not very knowledgeable, 10 being very knowledgable)	)
How often have you used the LLG since receiving it? Less than 5 times Between 5 and 10 times More than 10 times	5
How easily has the Guide helped you to do things differently? (1 being not very easily, 10 being very easily)	
Please name two things that you have done differently as a result of using the LLG:	
	-
As a thank you for filling out this card, we would like to send you a FREE <b>Native and Drought Tolerant Plant Guide</b> . To receive the Plant Guide, please fill in your name and address below:	7
Name	
Address	
City/State/Zip	

If you would like to contribute to future
educational projects supporting the health of our watersheds,
please make a check payable to: RCDSMM, indicating
MCWAC Outreach Fund in the memo line, and send it to:
RCDSMM, 122 N. Topanga Canyon Blvd., Topanga, California 90290.
You can also go online to www.malibuwatershed.org
to make a donation.

Thank you for your support.

122 n topanga canyon blvd topanga ca 90290 malibu creek watershed coordinator 310-455-1030 310-455-1172 fax info@malibuwatershed.org malibuwatershed.org

